

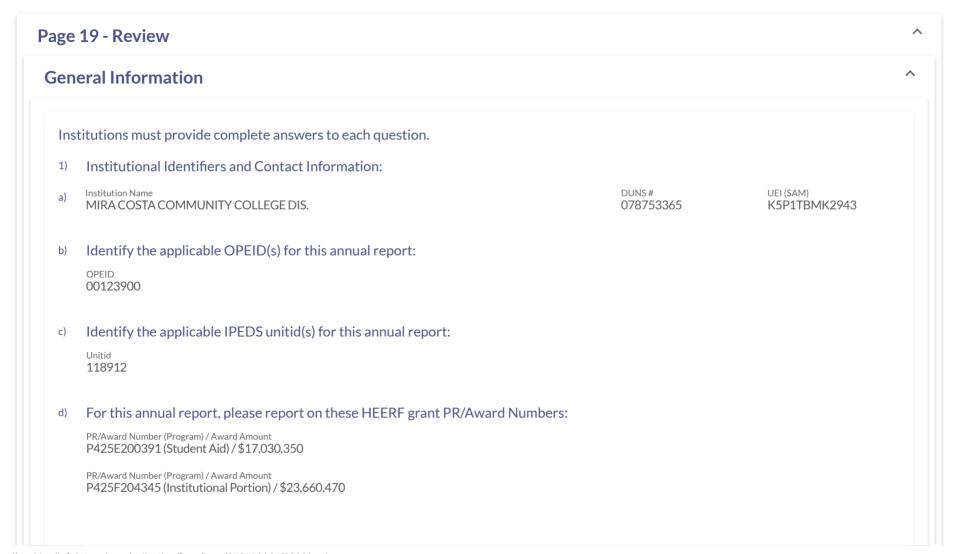
ESF / ESF Reporting / HEER - 078753365 - Year Three - Page 19 - Review

HEER

Submitted

Recipient Reporting Data Collection - Year Three

Submitted: tflood@miracosta.edu - 3/21/2023, 2:36:48 PM



PR/Award Number (Program) / Award Amount
P425L200473 (Minority Serving Institutions) / \$2,306,119
Did you experid all of your FIEERF I, II, & III Turids available prior to the end of the reporting period, making this your final annual report?



If your institution did not expend all available HEERF grant funds by the end of the reporting period, and will not have any HEERF expenditures to report after the current reporting period, please respond "YES" indicating that this will be your final annual report.

Websites

^

- 3) Reporting on institution websites:
- a) HEERF quarterly reporting webpage URL:

Quarterly Reporting URL https://miracosta.edu/covid/cares-act-reporting.html

https://miracosta.edu/covid/cares-act-reporting.html

b) Student and Institutional Portion Reporting: Provide all active website URLs posted by your campus, or by the institution on behalf of your campus(es), as required by the public posting requirement from the May 13, 2021 notice in the Federal Register² for the student and institutional portion including any active URLs that provide archived information.³

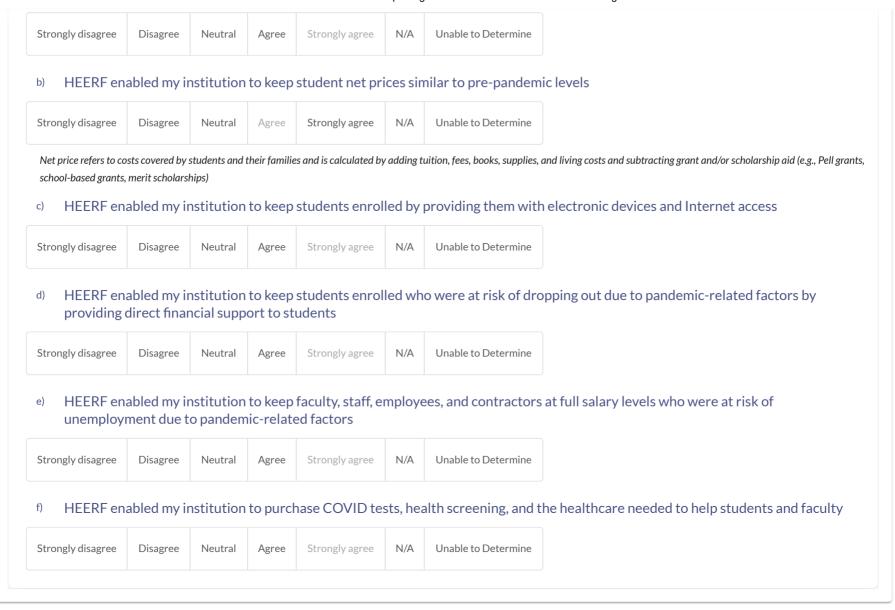
²See https://www.federalregister.gov/d/2021-10196

³Include active landing/portal page(s) for quarterly reporting webpage(s). In addition, report any active quarterly reporting webpage(s) not referenced or linked from landing or portal pages including those that were published prior to quarterly reporting guidance (https://www2.ed.gov/about/offices/list/ope/heerfquarterlyreport2022.pdf)

How Aid Helped

^

- 4) How has HEERF helped your institution and your students?
 - a) HEERF enabled my institution to continue offering planned programs (i.e., programs of study listed in our course catalog) that were at risk of discontinuation due to pandemic-related factors



Aid Determination

^

How did your institution determine which students received emergency financial aid grants to students and how much each student would receive? Please indicate if any of the following strategies were used at least once during the reporting period

Did you ask students to apply for funds?	Yes	No
Did you use that application to determine the amount of a student's emergency financial aid grant?	Yes	No
1) What needs did you prioritize to determine the amount of the	e stude	nt's aw
a) Food	Yes	No
b) Housing	Yes	No
c) Course materials (non-technology)	Yes	No
d) Technology	Yes	No
e) Health care	Yes	No
f) Child care	Yes	No
g) Transportation	Yes	No
h) Lost income (e.g., Loss of Employment/Reduced Income)	Yes	No
i) Other	Yes	No
2) Did your application require students to submit supporting documentation of their needs or difficulty meeting expenses?	Yes	No
Did you use any institutional administrative data (pre-existing data that did not come from a HEERF-specific application form)	Yes	No

in determining the amount of funds awarded to students? Did your institution use a specific methodology to calculate Yes No award amounts that is captured in a flowchart, set of equations. a formula, or other documentation? **Aid Distribution** How did your institution distribute the emergency financial aid grants to students? Checks Yes No Electronic funds transfer / Direct deposit Yes No Debit cards Yes No Payment apps Yes No Other Yes No **Emergency Grants - Guidance** Did your institution provide any instructions, directions, or Yes No guidance to students (e.g., FAQs) about the emergency financial aid grants upon disbursement? Upload PDF/MS Word document instructions, directions, or guidance. Include screenshots of relevant websites The grantee has uploaded 1 file(s) in response to this question.

File Name	Size	Last Modified
message to students - approved.pdf	487.5 KB	3/20/2023, 2:51:49 PM

Emergency Grants - Counts, Student, and Institution Funds

^

8) What percentage of students received emergency grants and how much did students receive in emergency grants by fund type and student type?

Note: Institutions must provide complete answers to each question.

a) Complete the following table:

When IPEDS definitions apply (categories labeled with "(IPEDS categories)" in the form), use the same category for each student that is used to report to IPEDS. For the second and third annual HEERF reports (reporting on calendar years 2021 and 2022 in early 2022 and early 2023 respectively), if a student is not reported to IPEDS, for example because they are not enrolled for credit in courses that could lead to an award, then report that student under "Students not categorized in IPEDS." In the fourth, and fifth annual HEERF reports "Students not categorized in IPEDS" will no longer be an option in the form and institutions will need to track all of their students (regardless of if they would be included in IPEDS enrollment counts) and categorize them using the IPEDS classification methodology

Emergency Financial Aid Grants Awarded to Students: Report only disbursements related to Emergency Financial Aid Grants including using those grants to satisfy outstanding accounts. Any disbursements unrelated to Emergency Financial Aid Grants should not be included in the reported expenditures

	Undergraduate ₆ full-time ₈ Pell grant recipients ₉	Undergraduate ₆ full-time ₈ Non- Pell grant recipients ₁₀	Undergraduate ₆ part-time Pell grant recipients	Undergraduate ₆ part-time Non- Pell grant recipients	Graduate full-time recipients	Graduate part-time recipients	Other ₇	Total
Number of Students How many students were enrolled? (unduplicated count for the reporting period)	Number 2,643	Number 4,385	Number 1,741	Number 10,410	Number O	Number O	Number 3,835	Total 23,014
Number of HEERF Student Recipients – Emergency Grants to Students (unduplicated)	Number 932	Number 773	Number 523	Number 1,184	Number 0	Number 0	Number 695	Total 4,107

	Undergraduate ₆ full-time ₈ Pell grant recipients ₉	Undergraduate ₆ full-time ₈ Non- Pell grant recipients ₁₀	Undergraduate ₆ part-time Pell grant recipients	Undergraduate ₆ part-time Non- Pell grant recipients	Graduate full-time recipients	Graduate part-time recipients	Other ₇	Total
How many students received HEERF emergency financial aid grants? (unduplicated across all HEERF sections)								
HEERF (a)(1) Student Aid Portion Amount Disbursed What was the amount disbursed directly to students as Emergency Financial Aid Grants?	Amount \$ 1,116,584.00	Amount \$ 1,156,239.00	Amount \$719,616.00	Amount \$ 2,146,065.00	Amount \$ 0.00	Amount \$ 0.00	Amount \$ 1,297,390	Total \$6,435,89
HEERF (a)(1) Student Aid Portion Amount Disbursed What was the amount of Emergency Financial Aid Grants applied to satisfy student's outstanding account balance upon receiving affirmative written consent from students to do so? If funds were not used for this	Amount \$ 0.00	Amount \$0.00	Amount \$ 0.00	Amount \$ 0.00	Amount \$ 0.00	Amount \$ 0.00	Amount \$ 0.00	Total \$0.00

	Undergraduate ₆ full-time ₈ Pell grant	Undergraduate ₆ full-time ₈ Non- Pell grant	Undergraduate ₆ part-time Pell grant recipients	Undergraduate ₆ part-time Non- Pell grant	Graduate full-time recipients	Graduate part-time recipients	Other ₇	Total
purpose, report \$0. Include only amounts that benefited students who directly received Emergency Financial Aid Grants.	recipients ₉	recipients ₁₀		recipients				
HEERF (a)(1) Institutional Portion Amount Disbursed What was the amount disbursed directly to students as Emergency Financial Aid Grants?	Amount \$ 0.00	Amount \$0.00	Amount \$ 0.00	Amount \$ 0.00	Amount \$ 0.00	Amount \$ 0.00	Amount \$ 0.00	Total \$0.00
HEERF (a)(1) Institutional Portion Amount Disbursed What was the amount of Emergency Financial Aid Grants applied to satisfy student's outstanding account balances upon receiving affirmative written consent from students to do so?	Amount \$ 0.00	Amount \$0.00	Amount \$ 0.00	Amount \$ 0.00	Amount \$ 0.00	Amount \$ 0.00	Amount \$ 0.00	Total \$0.00

	Undergraduate ₆ full-time ₈ Pell grant recipients ₉	Undergraduate ₆ full-time ₈ Non- Pell grant recipients ₁₀	Undergraduate ₆ part-time Pell grant recipients	Undergraduate ₆ part-time Non- Pell grant recipients	Graduate full-time recipients	Graduate part-time recipients	Other ₇	Total
If funds were not used for this								
purpose, report \$0.								
Include only								
amounts that								
benefited students								
who directly								
received								
Emergency								
Financial Aid								
Grants.								
If funds were used to								
discharge account balances								
as lost revenue using								
institutional funds without								
affirmative written consent, do not report here, report in								
9b as unpaid student								
accounts receivable or other								
student account debts.								

 $^{^6}$ For students in both undergraduate and graduate categories, classify as a graduate student.

Emergency Grants - (a)(2), (a)(3), and (a)(4) Funds

⁷Students that are not considered undergraduate or graduate students, for example, non-credit students.

⁸For students who had multiple enrollment intensities, classify as full-time.

⁹Designate the student as a Pell grant recipient if the student was a Pell grant recipient at any time within the applicable reporting period.

¹⁰Includes non-FAFSA filers.

What percentage of students received emergency grants and how much did students receive in emergency grants by fund type and student type?

Note: Institutions must provide complete answers to each question.

a) Complete the following table:

When IPEDS definitions apply (categories labeled with "(IPEDS categories)" in the form), use the same category for each student that is used to report to IPEDS. For the second and third annual HEERF reports (reporting on calendar years 2021 and 2022 in early 2022 and early 2023 respectively), if a student is not reported to IPEDS, for example because they are not enrolled for credit in courses that could lead to an award, then report that student under "Students not categorized in IPEDS." In the fourth, and fifth annual HEERF reports "Students not categorized in IPEDS" will no longer be an option in the form and institutions will need to track all of their students (regardless of if they would be included in IPEDS enrollment counts) and categorize them using the IPEDS classification methodology

Emergency Financial Aid Grants Awarded to Students: Report only disbursements related to Emergency Financial Aid Grants including using those grants to satisfy outstanding accounts. Any disbursements unrelated to Emergency Financial Aid Grants should not be included in the reported expenditures

	Undergraduate ₆ full-time ₈ Pell grant recipients ₉	Undergraduate ₆ full-time ₈ Non- Pell grant recipients ₁₀	Undergraduate ₆ part-time Pell grant recipients	Undergraduate ₆ part-time Non- Pell grant recipients	Graduate full-time recipients	Graduate part-time recipients	Other ₇	Total
HEERF (a)(2) Amount Disbursed (HBCUs, TCCUs, MSIs, and SIP) What was the amount disbursed directly to students as Emergency Financial Aid Grants? If funds were not used for this purpose, report \$0.	Amount	Amount	Amount	Amount	Amount	Amount	Amount	Total
	\$ 163,000.00	\$ 124,786.00	\$ 85,000.00	\$ 64,000.00	\$ 0.00	\$ 0.00	\$ 14,000.00	\$450,786.0
HEERF (a)(2) Amount Disbursed (HBCUs, TCCUs, MSIs, and SIP) What was the amount of Emergency Financial Aid Grants applied to satisfy student's outstanding account balances upon receiving	Amount	Amount	Amount	Amount	Amount	Amount	Amount	Total
	\$ 0.00	\$ 0.00	\$ 0.00	\$ 0.00	\$ 0.00	\$ 0.00	\$ 0.00	\$0.00

	Undergraduate ₆ full-time ₈ Pell grant recipients ₉	Undergraduate ₆ full-time ₈ Non- Pell grant recipients ₁₀	Undergraduate ₆ part-time Pell grant recipients	Undergraduate ₆ part-time Non- Pell grant recipients	Graduate full-time recipients	Graduate part-time recipients	Other ₇	Total
affirmative written								
consent from students								
to do so? If funds were not used for this								
purpose, report \$0.								
Include only amounts								
that benefited								
students who directly								
received Emergency								
Financial Aid Grants.								
If funds were used to discharge								
account balances as lost								
revenue using institutional funds without affirmative								
written consent, do not report								
here, report in 9b as unpaid								
student accounts receivable or								
other student account debts.								

⁶For students in both undergraduate and graduate categories, classify as a graduate student.

Emergency Grants - Min/Max, Calculated Totals, and Averages

What percentage of students received emergency grants and how much did students receive in emergency grants by fund type and student type?

⁷Students that are not considered undergraduate or graduate students, for example, non-credit students.

⁸For students who had multiple enrollment intensities, classify as full-time.

⁹Designate the student as a Pell grant recipient if the student was a Pell grant recipient at any time within the applicable reporting period.

¹⁰Includes non-FAFSA filers.

¹³Do NOT include funds from the Institutional Resilience and Expanded Postsecondary Opportunity (IREPO) funds as part of this annual performance report.

Note: Institutions must provide complete answers to each question.

a) Complete the following table:

When IPEDS definitions apply (categories labeled with "(IPEDS categories)" in the form), use the same category for each student that is used to report to IPEDS. For the second and third annual HEERF reports (reporting on calendar years 2021 and 2022 in early 2022 and early 2023 respectively), if a student is not reported to IPEDS, for example because they are not enrolled for credit in courses that could lead to an award, then report that student under "Students not categorized in IPEDS." In the third, fourth, and fifth annual HEERF reports "Students not categorized in IPEDS" will no longer be an option in the form and institutions will need to track all of their students (regardless of if they would be included in IPEDS enrollment counts) and categorize them using the IPEDS classification methodology

Emergency Financial Aid Grants Awarded to Students: Report only disbursements related to Emergency Financial Aid Grants including using those grants to satisfy outstanding accounts. Any disbursements unrelated to Emergency Financial Aid Grants should not be included in the reported expenditures

	Undergraduate ₆ full-time ₈ Pell grant recipients ₉	Undergraduate ₆ full-time ₈ Non- Pell grant recipients ₁₀	Undergraduate ₆ part-time Pell grant recipients	Undergraduate ₆ part-time Non- Pell grant recipients	Graduate full-time recipients	Graduate part-time recipients	Other ₇	Total
Minimum and maximum award Minimum (non-zero amount) combined (combined across HEERF funds) amount awarded to any one student who received any HEERF funds.	Amount \$ 100.00	Amount \$ 700.00	Amount \$ 200.00	Amount \$ 500.00	Amount \$ 0.00	Amount \$ 0.00	Amount \$ 500.00	Overall Mini\$100.00
Minimum and maximum award Maximum combined (combined across HEERF funds) amount awarded to any one student who received any HEERF funds.	Amount \$ 4,500.00	Amount \$ 5,500.00	Amount \$ 4,700.00	Amount \$ 6,500.00	Amount \$ 0.00	Amount \$ 0.00	Amount \$ 5,500.00	Overall Maxi. \$6,500.00
HEERF Amount of Grants Disbursed What was the amount of grants	Amount \$1,279,584.00	Amount \$1,281,025.00	Amount \$804,616.00	Amount \$2,210,065.00	Amount \$0.00	Amount \$0.00	Amount \$1,311,390.C	Total \$6,886,68

	Undergraduate ₆ full-time ₈ Pell grant recipients ₉	Undergraduate ₆ full-time ₈ Non- Pell grant recipients ₁₀	Undergraduate ₆ part-time Pell grant recipients	Undergraduate ₆ part-time Non- Pell grant recipients	Graduate full-time recipients	Graduate part-time recipients	Other ₇	Total
disbursed to students through all HEERF funds?								
Average HEERF Amount Awarded Among students who received HEERF emergency financial aid grants, what was the average award amount per student?	Amount \$1,372.94	Amount \$1,657.21	Amount \$1,538.46	Amount \$1,866.61	Amaint	Amaint	Amount \$1,886.89	Total \$1,676.82

⁶For students in both undergraduate and graduate categories, classify as a graduate student.

Emergency Grants - Title IV

What percentage of students received emergency grants and how much did students receive in emergency grants by fund type and student type?

Note: Institutions must provide complete answers to each question.

b) Among the students enrolled in your institution, how many were NOT Title IV eligible throughout their enrollment during the reporting period?

Enrolled Students Not Eligible
17.659

⁷Students that are not considered undergraduate or graduate students, for example, non-credit students.

⁸For students who had multiple enrollment intensities, classify as full-time.

⁹Designate the student as a Pell grant recipient if the student was a Pell grant recipient at any time within the applicable reporting period.

¹⁰Includes non-FAFSA filers.

Based on the Department's Final Regulations issued on May 14, 2021 (86 FR 26608, available at https://www.federalregister.gov/d/2021-10190), students are not required to be eligible for Title IV student financial aid in order to receive HEERF emergency financial aid grants. Title IV eligibility for this question is based on the number of students for whom the institution has received an Institutional Student Information Record (ISIR) plus the number of students who completed any alternative form developed by the institution. In reporting these data, students should be classified as Title IV eligible if they were determined to be Title IV eligible at any point during the reporting period.

i) The percentage of students enrolled in your institution who were NOT Title IV eligible throughout their enrollment during the reporting period is

Percentage of Enrolled Students Not Eligible 76.73%

c) Among students who received emergency financial aid grants, how many were NOT Title IV eligible throughout their enrollment during the reporting period?

Students Not Eligible Who Received Grants 2.398

i) The percentage of students who received emergency financial aid grants who were not Title IV eligible throughout their enrollment during the reporting period is

Percentage of Students Not Eligible Who Received Grants 58.39%

Emergency Grants - Race/Ethnicity

What percentage of students received emergency grants and how much did students receive in emergency grants by fund type and student type?

Note: Institutions must provide complete answers to each question.

d) What number of students were enrolled, what number received emergency grants, and how much grant aid did the students receive by IPEDS race/ethnicity categories?

Race/Ethnicity (IPEDS categories)	Enrolled student count (unduplicated)	Number of students who received at least one Emergency Financial Aid Grant (unduplicated)	What was the total amount of Emergency Financial Aid Grants disbursed to students through all HEERF funds?	Average HEERF Amount Awarded
American Indian or Alaska Native	Count 79	Number 13	Amount \$ 28,700.00	Amount \$2,207.69

d) What number of students were enrolled, what number received emergency grants, and how much grant aid did the students receive by IPEDS race/ethnicity categories?

Race/Ethnicity (IPEDS categories)	Enrolled student count (unduplicated)	Number of students who received at least one Emergency Financial Aid Grant (unduplicated)	What was the total amount of Emergency Financial Aid Grants disbursed to students through all HEERF funds?	Average HEERF Amount Awarded
Asian	Count	Number	Amount	Amount
	1,796	240	\$ 384,940.00	\$1,603.92
Black or African American	Count	Number	Amount	Amount
	718	209	\$ 369,150.00	\$1,766.27
Hispanic/Latino	Count	Number	Amount	Amount
	9,361	2,074	\$ 3,472,428.00	\$1,674.27
Native Hawaiian or Other Pacific	Count	Number	Amount	Amount
Islander	142	44	\$ 79,500.00	\$1,806.82
White	Count	Number	Amount	Amount
	8,282	1,072	\$ 1,756,273.00	\$1,638.31
Two or more races	Count	Number	Amount	Amount
	1,531	272	\$ 449,689.00	\$1,653.27
Race/ethnicity unknown	Count	Number	Amount	Amount
	577	70	\$ 121,000.00	\$1,728.57
Nonresident alien	Count	Number	Amount	Amount
	528	113	\$ 225,000.00	\$1,991.15

d) What number of students were enrolled, what number received emergency grants, and how much grant aid did the students receive by IPEDS race/ethnicity categories?

Race/Ethnicity (IPEDS categories)	Enrolled student count (unduplicated)	Number of students who received at least one Emergency Financial Aid Grant (unduplicated)	What was the total amount of Emergency Financial Aid Grants disbursed to students through all HEERF funds?	Average HEERF Amount Awarded
Students not categorized in IPEDS	Count 0	Number O	Amount \$ 0.00	Amaiint

Emergency Grants - Gender and Age



What percentage of students received emergency grants and how much did students receive in emergency grants by fund type and student type?

Note: Institutions must provide complete answers to each question.

e) What number of students were enrolled, what number received emergency grants, and how much grant aid did the students receive by IPEDS gender categories?

Gender/Age (IPEDS categories)	Enrolled student count (unduplicated)	Number of students who received at least one Emergency Financial Aid Grant (unduplicated)	What was the total amount of grants disbursed to students through all HEERF funds?	Average HEERF Amount Awarded
Men	Count	Number	Amount	Amount
	8.727	1.377	\$ 2,283,145.00	\$1,658.06
Women	Count	Number	Amount	Amount
	13,724	2,642	\$ 4,435,135.00	\$1,678.70

e) What number of students were enrolled, what number received emergency grants, and how much grant aid did the students receive by IPEDS gender categories?

Gender/Age (IPEDS categories)	Enrolled student count (unduplicated)	Number of students who received at least one Emergency Financial Aid Grant (unduplicated)	What was the total amount of grants disbursed to students through all HEERF funds?	Average HEERF Amount Awarded
Students not categorized in IPEDS	Count	Number	Amount	Amount
	563	88	\$ 168,400.00	\$1,913.64

f) What number of students were enrolled, what number received emergency grants and how much grant aid did the students receive by IPEDS age categories?

Institutions should follow IPEDS Fall enrollment guidelines (https://nces.ed.gov/ipeds/use-the-data/survey-components/8/fall-enrollment) for when to capture a student's age. For example, institutions operating on a traditional academic year calendar (semester, trimester, quarter, or 4-1-4) report Fall enrollment as of the institution's official fall reporting date or October 15. Institutions operating on a calendar that differs by program or that enrolls students on a continuous basis (referred to as program reporters) report Fall enrollment as students enrolled any time during the period August 1 and October 31.

Ages 25 and older	Count	Number	Amount	Amount
	12,741	1,828	\$ 2,803,629.00	\$1,533.71
Ages 24 and younger	Count	Number	Amount	Amount
	10,273	2,279	\$ 4,083,051.00	\$1,791.60
Age not available in administrative records (e.g., IPEDS, FAFSA, etc.)	Count 0	Number O	Amount \$ 0.00	A

Institutional Expenditures

9) Institutional expenditures

a)

Providing additional Emergency F	inancial Aid Grants to students.	
Amount in (a)(1) institutional dollars \$0.00	Amount in (a)(2) dollars, if applicable \$450,786.00	Amount in (a)(3) dollars, if applicable \$0.00
Explanatory Notes (a)(2) MSI dollars Emergency Financi	ial Aid Grant to students	
Using Emergency Financial Aid Groom, board, tuition, or fees.	rants to cover student outstanding account	balances for costs such as debt forgiveness,
amount in (a)(1) institutional dollars 60.00	Amount in (a)(2) dollars, if applicable \$0.00	Amount in (a)(3) dollars, if applicable \$0.00
Explanatory Notes NA		
NA ndirect cost recovery/facilities ar	nd administrative costs charged on the gran	nts.
NA	nd administrative costs charged on the grar Amount in (a)(2) dollars, if applicable \$0.00	nts. Amount in (a)(3) dollars, if applicable \$ 0.00
NA ndirect cost recovery/facilities ar Amount in (a)(1) institutional dollars	Amount in (a)(2) dollars, if applicable	Amount in (a)(3) dollars, if applicable
ndirect cost recovery/facilities are Amount in (a)(1) institutional dollars 6 0.00 Explanatory Notes NA	Amount in (a)(2) dollars, if applicable \$ 0.00	Amount in (a)(3) dollars, if applicable
ndirect cost recovery/facilities are Amount in (a)(1) institutional dollars 5 0.00 Explanatory Notes NA Covering the cost of providing add	Amount in (a)(2) dollars, if applicable \$ 0.00	Amount in (a)(3) dollars, if applicable \$ 0.00

ousing density; paying for hotels or othe	to limit housing to one student per room; er off-campus housing for students who need to arly due to coronavirus infections or campus
Amount in (a)(2) dollars, if applicable $\$0.00$	Amount in (a)(3) dollars, if applicable $\$ 0.00$
	packaged meals, or to add hours to food servic
Amount in (a)(2) dollars, if applicable $$0.00$	Amount in (a)(3) dollars, if applicable $$0.00$
r	Amount in (a)(2) dollars, if applicable \$0.00 nsity in eating facilities, to provide predatancing. Amount in (a)(2) dollars, if applicable

Costs related to operating additional class sections to enable social distancing, such as those for hiring more instructors and increasing campus hours of operations.

Amount in (a)(1) institutional dollars \$558,431.74

Amount in (a)(2) dollars, if applicable \$0.00

Amount in (a)(3) dollars, if applicable \$ 0.00

Fxn	lanatory	Notes
LAP	idilidicol y	14000

Construction, Renovation, and Real Property Projects.

The Consolidated Appropriations Act, 2022 (P.L. 117-103), signed into law by President Biden on March 15, 2022, expanded the allowable uses of funds for IHEs that received funds under the HEERF (a)(2) programs (ALN 84.425J; T84.425K; 84.425L; 84.425M). Specifically, IHEs that received HEERF (a)(2) grant funds now may expend them on the acquisition of real property, renovations, or construction related to preventing, preparing for, and responding to the coronavirus. Before commencing any renovations, construction, or real property projects supported by HEERF (a)(2) grant funds, grantees must receive approval for the project from the Department.

Include in explanatory notes, title(s) of construction, renovation, and real property projects.

Amount in (a)(2) dollars, if applicable \$000

Purchasing, leasing, or renting additional instructional equipment and supplies (such as laboratory equipment or computers) to reduce the number of students sharing equipment or supplies during a single class period and to provide time for disinfection between uses

Amount in (a)(1) institutional dollars \$ 3.814.780.39

Amount in (a)(2) dollars, if applicable \$ 0.00

Amount in (a)(3) dollars, if applicable

\$0.00

Explanatory Notes

Purchasing faculty and staff training in online instruction; or paying additional funds to staff who are providing training in addition to their regular job responsibilities.

Amount in (a)(1) institutional dollars \$ 304.596.93

Amount in (a)(2) dollars, if applicable \$ 0.00

Amount in (a)(3) dollars, if applicable

\$0.00

Explanatory Notes

Purchasing, leasing, or renting additional equipment or software to enable distance learning, or upgrading campus wi-fi access or extending open networks to parking lots or public spaces, etc.

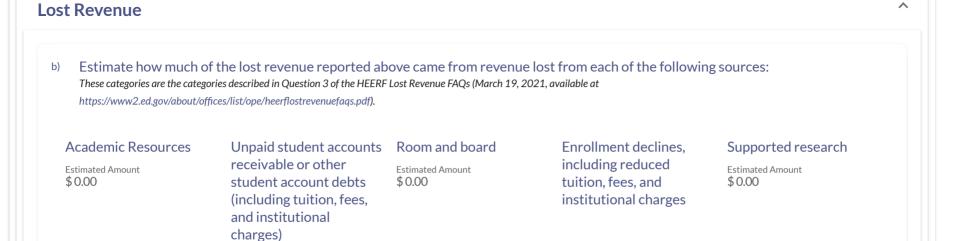
Amount in (a)(1) institutional dollars \$337,054.96

Amount in (a)(2) dollars, if applicable \$0.00

Amount in (a)(3) dollars, if applicable \$0.00

	us in accordance with public health guidelines. not evidence-based, describe those activities in the explanatory no
Amount in (a)(2) dollars, if applicable $$0.00$	Amount in (a)(3) dollars, if applicable $$0.00$
	y to receive a financial aid adjustment due to the circumstances, described in section 479A of the
Amount in (a)(2) dollars, if applicable \$ 0.00	Amount in (a)(3) dollars, if applicable \$ 0.00
	hat may be appropriately included in an estimate of lost revenue.
Amount in (a)(2) dollars, if applicable \$608,476.00	Amount in (a)(3) dollars, if applicable \$0.00
r	Amount in (a)(2) dollars, if applicable \$0.00 ancial aid applicants about the opportunity member or independent student, or other Amount in (a)(2) dollars, if applicable \$0.00 Amount in (a)(2) dollars, if applicable \$0.00

Amount in (a)(1) institutional dollars \$ 71.342.70 Notes Mental Health Cost due to COVID-19 Other uses of (a)(2) or (a)(3) funds, if applicable. Amount in (a)(2) dollars, if applicable Amount in (a)(3) dollars, if applicable \$0.00 \$0.00 **Explanatory Notes** Annual Institutional Expenditures for each Program Amount in (a)(1) institutional dollars Amount in (a)(2) dollars, if applicable Amount in (a)(3) dollars, if applicable \$11,475,406,10 \$1.059.262.00 \$0.00 **Total of Institutional Annual Expenditures** Amount in all institutional dollars \$12,534,668.10



Estimated Amount \$ 2.246.493.03

Estimated Amount \$429.503.00

reported in 9a

	•	Disruption of food service
Estimated Amount \$ 37,415.00	Estimated Amount \$59,384.00	Estimated Amount \$ 0.00
Childcare services Estimated Amount \$ 0.00	Use of facilities or venues, including external events such as weddings, receptions, or conferences (other than facilities associated with sectarian instruction or religious worship) Estimated Amount \$0.00	Bookstore revenue Estimated Amount \$ 73,000.00
Lease revenue	Royalties	Other operating revenue
Estimated Amount \$ 0.00	Estimated Amount \$ 0.00	Estimated Amount \$ 0.00
Total (a)(2) lost revenue funds	Total (a)(3) lost revenue funds	TOTAL LOST REVENUE HEEF
\$ 608,476.00	\$0.00	\$3,690,626.63
	\$37,415.00 Childcare services Estimated Amount \$0.00 Lease revenue Estimated Amount \$0.00 Total (a)(2) lost revenue funds	\$37,415.00 Childcare services Estimated Amount \$0.00 Use of facilities or venues, including external events such as weddings, receptions, or conferences (other than facilities associated with sectarian instruction or religious worship) Estimated Amount \$0.00 Lease revenue Estimated Amount \$0.00 Royalties Estimated Amount \$0.00 Total (a)(2) lost revenue funds Total (a)(3) lost revenue funds

c) Briefly describe the "other operating revenue" reported above:

Brief description NΑ **Enrollment - Academic** Provide the unduplicated count of students who were enrolled at least once as a degree/certificate seeking student within the reporting period and their enrollment status at the end reporting period. The three statuses (completed, withdrawn, and still enrolled) need to add up to the total number of students enrolled. Enrollment status for all degree/certificate-seeking students for the current reporting period Complete the following table for the applicable reporting period Number of Number of degree/certificate degree/certificate seeking students seeking students who did not who did not complete and Number of complete during withdrew from degree/certificate the reporting vour institution seeking students Number of period but were (i.e., no who completed a degree/certificate still enrolled at completion program at your seeking students vour institution record during the institution during (i.e., last reporting period the reporting enrollment and the last period record at the end enrollment of the reporting record at the end period is not a of the reporting withdraw record) period is a withdraw record) Academic level Number Number Number Number **UNDERGRADUATE STUDENTS** 13.506 1.259 8.633 3.614 For students in both undergraduate and graduate categories, classify as a graduate student Academic level Number Number Number Number **GRADUATE STUDENTS** 0

For students in both undergraduate and graduate categories, classify as a graduate student				
Pell grant status (undergraduates only) PELL GRANT RECIPIENTS Designate the student as a Pell grant recipient if the student was a Pell grant recipient at any time within the applicable reporting period	Number	Number	Number	Number
	4,251	412	3,079	760
Pell grant status (undergraduates only) NON-PELL GRANT RECIPIENTS Designate the student as a Pell grant recipient if the student was a Pell grant recipient at any time within the applicable reporting period	Number	Number	Number	Number
	9,255	847	5,554	2,854
Enrollment intensity PART-TIME For students who had multiple enrollment intensities, classify as full-time	Number	Number	Number	Number
	7,186	559	4,020	2,607
Enrollment intensity FULL-TIME For students who had multiple enrollment intensities, classify as full- time	Number	Number	Number	Number
	6,320	700	4,613	1,007

10) Provide the unduplicated count of students who were enrolled at least once as a degree/certificate seeking student within the reporting period and their enrollment status at the end reporting period. The three statuses (completed, withdrawn, and still enrolled) need to add up to the total number of students enrolled. Enrollment status for all degree/certificate-seeking students for the current reporting period a) Complete the following table for the applicable reporting period

	Number of degree/certificate seeking students	Number of degree/certificate seeking students who completed a program at your institution during the reporting period	Number of degree/certificate seeking students who did not complete during the reporting period but were still enrolled at your institution (i.e., last enrollment record at the end of the reporting period is not a withdraw record)	Number of degree/certificate seeking students who did not complete and withdrew from your institution (i.e., no completion record during the reporting period and the last enrollment record at the end of the reporting period is a withdraw record)
Race/ethnicity (IPEDS categories) AMERICAN INDIAN OR ALASKA NATIVE	Number	Number	Number	Number
	46	4	26	16
Race/ethnicity (IPEDS categories) ASIAN	Number	Number	Number	Number
	856	92	524	240
Race/ethnicity (IPEDS categories) BLACK OR AFRICAN AMERICAN	Number	Number	Number	Number
	508	39	318	151
Race/ethnicity (IPEDS categories) HISPANIC/LATINO	Number	Number	Number	Number
	5,816	483	3,862	1,471
Race/ethnicity (IPEDS categories) NATIVE HAWAIIAN OR OTHER PACIFIC ISLANDER	Number	Number	Number	Number
	96	4	58	34
Race/ethnicity (IPEDS categories) WHITE	Number	Number	Number	Number
	4,758	502	2,977	1,279

Race/ethnicity (IPEDS categories) TWO OR MORE RACES	Number	Number	Number	Number
	1,004	101	639	264
Race/ethnicity (IPEDS categories) RACE/ETHNICITY UNKNOWN	Number	Number	Number	Number
	283	12	142	129
Race/ethnicity (IPEDS categories) NONRESIDENT ALIEN	Number	Number	Number	Number
	139	22	87	30

Enrollment - Gender/Age

Provide the unduplicated count of students who were enrolled at least once as a degree/certificate seeking student within the reporting period and their enrollment status at the end reporting period. The three statuses (completed, withdrawn, and still enrolled) need to add up to the total number of students enrolled.

Enrollment status for all degree/certificate-seeking students for the current reporting period

a) Complete the following table for the applicable reporting period

	Number of degree/certificate seeking students	Number of degree/certificate seeking students who completed a program at your institution during the reporting period	Number of degree/certificate seeking students who did not complete during the reporting period but were still enrolled at your institution (i.e., last enrollment record at the end of the reporting period is not a withdraw record)	Number of degree/certificate seeking students who did not complete and withdrew from your institution (i.e., no completion record during the reporting period and the last enrollment record at the end of the reporting period is a withdraw record)
Gender (IPEDS categories) WOMEN	Number	Number	Number	Number
	7,870	806	4,955	2,109
Gender (IPEDS categories) MEN	Number	Number	Number	Number
	5,636	453	3,678	1,505
Age (IPEDS categories) AGES 25 AND OLDER	Number	Number	Number	Number
	5,186	533	2,987	1. 666
Age (IPEDS categories) AGES 24 AND YOUNGER	Number	Number	Number	Number
	8,320	726	5,646	1,948
Age (IPEDS categories) AGE NOT AVAILABLE IN ADMINISTRATIVE RECORDS (E.G., IPEDS, FAFSA, ETC.)	Number	Number	Number	Number
	O	O	O	O

FTE Positions

Provide the number of full-time equivalent (FTE) positions as of the listed reporting dates by IPEDS categories. (The number of FTE positions includes all staff regardless of whether the position is funded by Federal, State, local, or other funds—including instructional and non-instructional staff and contractors—and equals the sum of the number of full-time positions plus the full-time equivalent of the number of part-time positions).

Instructional Staff

An occupational category that is comprised of staff who are either: 1) Primarily Instruction or 2) Instruction combined with research and/or public service. The intent of the Instructional Staff category is to include all individuals whose primary occupation includes instruction at the institution.

Full-time equivalent (FTE) positions as of November 1, 2022

339

Non-Instructional Staff

Full-time equivalent (FTE) positions as of November 1, 2022

366

Accreditor Approval

- 12) Did your institution receive approval from your primary accreditor to offer distance education after the start of the national emergency?
- a) Did your institution receive temporary approval from your primary accreditor to offer distance education?
- b) Did your institution receive permanent approval from your primary accreditor to offer distance education?



No

Yes

Yes No

c) Provide the name of your institution's primary accreditor that provided temporary and/or permanent approval

Federal guidance allows distance learning during the national emergency. The accrediting agency name is ACCREDITING COMMISSION FOR COMMUNITY AND.

d) Are you accredited by an agency that does not have distance education within its scope of recognition and therefore relied on COVID-19 flexibilities to offer distance education?

Website Policies | API Documentation | Glossary | About the Data | Grantee Help | Data Download

ED.gov